## Whistler Village Banner Locations

**Ted Nebbeling Bridge West** 



**Ted Nebbeling Bridge Overhead stroll** 




**Whistler Conference Centre** 

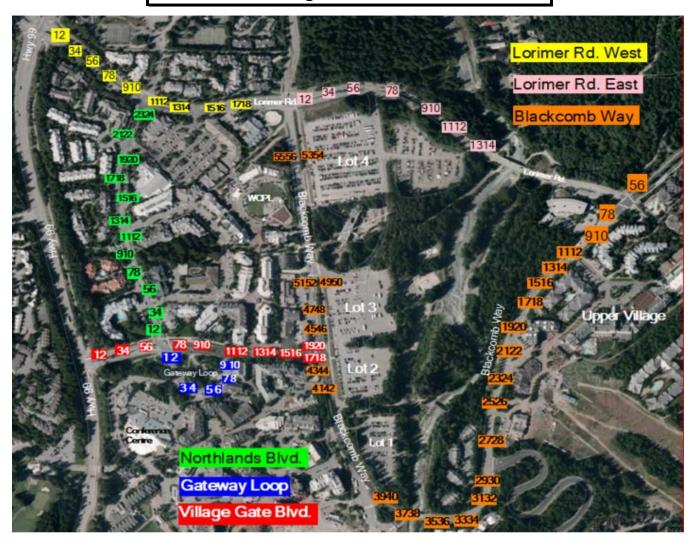








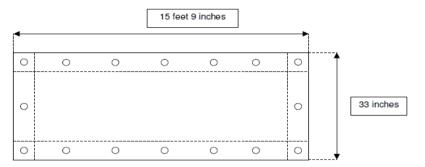
# Whistler Village Pole Banner Locations



### **Creekside Pole Banner Locations**



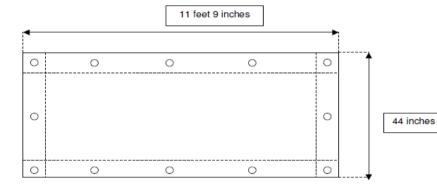
#### **Whistler Conference Centre Banner Specs**



**Note:** Grommets must be located at each corner of the banner and every two feet along banner length.

Vinyl Material Single Sided

#### **Ted Nebbeling/Creekside Bridge Banner Specs**

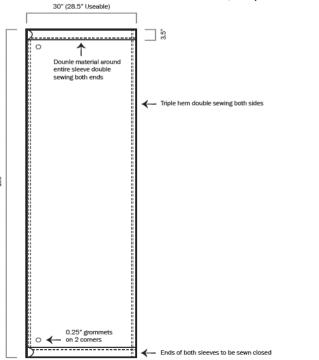


**Note:** Grommets must be located at each corner of the banner and every two feet along banner length.

Vinyl Material Single Sided

#### **Pole Banner Specs**

#### Double sided; Vinyl material



#### **Ted Nebbeling Bridge Overhead stroll**

Dimensions is 22.75 feet wide by 4 feet tall

- \*\*Must be printed double sided (single layer vinyl)
- \*\*Must have wind smiles
- \*\*Must have larger grommet holes with metal grommets

Specifications will ensure the durability required for this banner space